2017 316 – 297 : (3) 9 Kufa Journal For Agricultural Sciences Manufacture a local device for water automatically distribution using surge furrow irrigation

Mudhafar Kareem Abdullah¹ Zeravan Ariff Abdullah²

^{1,2}Scientific Research Center - College of Agriculture – University of Duhok -Kurdistan Region – Republic of Iraq

Mudhafar.kareem@uod.ac

Zeravan.ariff@uod.ac

Abstract: -

Application of surge irrigation has a great effect on Vertisol manipulation as the soil consumes huge amount of water during summer season. As there is no available mechanism to reduce the risk of water loss in the soil. Therefore, this study attempt to design a proto type model that can spray water very easily in the field using solar energy. The system was installed in the field to determine its ability for working during several months with high efficiency. It was noticed that the merino was able to give a high efficiency with the results coefficient of variation (CV) less than 10%, moreover demonstrated that the system can generate enough power to control swich on awls Wien off the machine and many the time opened and closure time synchronizing. Finally, the surge irrigation new automatic system is economic and mobile. It could offer reasonable beneficial for the farmer in Iraqi Kurdistan region.

Keywords: Surge irrigation, Solar energy, Vertisol

Introduction: -

Furrow irrigation is one of the immemorial and common methods used in irrigation, in this method soil surface is utilized to covey and infiltrate water. Comparative with other methods such as sprinkler or trickle methods this method is therefore inexpensive, more attention is considering to improve the efficiency of this irrigation. of surface using irrigation in Vertisols has many obstacles. To syudy this effect, it is important to forward and make more go progress of using new innovation for irrigating to overcome the restraints in these soils, and to irrigated a large area very easily with short time (12and3). During the these soils summer season. shrink shrinkage and the is manifested in form of deep, wide and extensive cracks, these soils can produce high productivity, if a good soil management can be achieved (17). In Kurdistan region there are more than 7000 hectares of Vertisols where most of these soils are fine textured soils and

exhibit high swell shrink potential(8, 18). Surge irrigation consider as alternative water for management method furrows irrigation especially in Vertisols because the soil under this class usually exhibit to appear a cracks and high water and solute will loss (6). Khursheed (9) indicate that the water and solutes flow rapidly through the cracks that are formed during the summer season, thus by passing the relatively dry root zone. This process leads to nutrient shortage for crops and to pollution of subsoil and ground water. Surge flow irrigation is the intermittent application of water to furrows or borders in a series of relatively short on and off time periods, which usually vary from about 5 minutes to several hours. This method is an attempt as to reduce the deep percolation and amount of irrigation lost by runoff (5). The flow of surge system will increase the advance phase of water as well as decrease the deep percolation by reduce amount of water to irrigate the field when compare to the traditional methods and labor as

well improve distribution as uniformity (13 and 4). The surge flow technology was first developed and used by Stringham and Keller(14) and Varlev et al.(15). There are many efforts to develop design of surge irrigation system by using automatic butter flv valve. solenoid valve and pneumatic control system(16),also another attempt was conducted to make the system mobile and fueled by renewable energy sources(1). However, the lack of significant interest by farmers did not allow for a widely-spread application of this advanced technology. Finally,

of the goals this study were focused on design, manufacture and testing of automatic surge irrigation driving by solar energy cell to improve the efficiency of irrigation and control the restrictions in Vertisols due formation of cracks at Duhok province soils of Kurdistan region.

2-Materials and methods

Location:

This study was conducted at the faculty of agriculture and forestry, College in Sumailcity about 13 km

west of Duhok province(36° 51' N, 52° 02' E), and at an altitude of 473 m above sea level. The soil texture is salty clay as it shown with soil physical properties in Table 1.

Automatic surge setup:

Energy unit:

Solar energy panel(PV) was used as an essentially source of energy for automatic surge system, the cell dimension is52*58 cm. output power 25 as shown in figure (1), this 22.3v panel supply and generate 2.07A of current. The solar energy is originally imported from (Rich solar company, Nevada, USA). The solar cell was connected solar charge to controller which suitable for 12 or 25V automatically and can operates to 10A (CE, China). The energy container at this unit is Mobile battery with DC 50A and 12v. The battery connected to

control charge and from other side connected with electricity converter which supplies the ability of the system to work in both AC and DC current.




Figure (1): solar energy cell

	Particle	e size distrib	oution		PLS	
Depth		g/kg	Textural name	(%)	Bulk density	
(cm)	Sand	Silt	Clay			$(Mg m^{-3})$
0-10	42.9	452.2	504.9	Silty clay	12.23	1.34
10-20	44.9	542.8	412.3	Silty clay	13.19	1.496
20-40	58	414.3	527.7	Silty clay	11.34	1.55

Valves:

The solenoid valve with diaphragm gate was used in this system; orifice diameter was 85.4 mm with two-way direction, the valve work in the pressure from 1 to 6 Par (TDRK, com.). The surge valve is placed in the middle of the gated pipe and act as switcher of water from one side to another side in the field as presented in Figure(2). The solenoid connected with electronic timing system which controls the timing in advance regarding to the cycle time of irrigation that determined by the operator.



Figure (2): surge gets valve system

Electric controller:

The electric controller board includes two Automatic timers which have the ability to control the time in second, minute and hour, also each timer connected to conductor which element the overheat for each timer during the operation for long period as shown in figure (3). The input current for system timer 10 A, and we can set the timer manually or automatically.



Figure (3)Electric controller board

Experimental procedure:

stable during the experiment.

The automatic surge irrigation was in the middle of the field, located regarding to position of surge the piping system divides in two sides A and B, the length of each side was six meter. The diameter of this sub pipe (PVC) was 3in. At each side, we have 5 mechanical orifices which control led manually, the distance between this orifice is constant at each side as Shawn in figure (4). The main pipe is pumped the water at constant pressure of 2 bar which highly

2017 316 – 297 : (3) 9 Kufa Journal For Agricultural Sciences



Figure (4): main line pipes on both sides

Statistical analysis:

The statistical analysis was conduct using factorial statistical analysis under completed design (CRD). randomized The first factor was the distance from which automatic surge was six levels included (0.4,1.15., 1.9. 2.65, 3.4 and 4.15 m), the second factor was the time with six levels included (10, 20, 30,40,50 and 60 min).This experiment was times and replicated three the average of both sides was adopted. The difference between means was determined using Duncan's test.

3-Result and Discussion:

Effect of study parameter on discharge stability:

The statistical effect of study discharge stability parameters on can be seen in Table (2). The analysis of variance was showed high significant effect at statistical level of < 0.01 for the distance, time and the interaction between distance and time water on stability discharge at automatic surge irrigation system. This result indicated that both distance from surge system and time had а

2017	316 -	297	: (3) 9	Kufa Journal	For	Agricultural	Sciences
------	-------	-----	-----	---	-----	--------------	-----	--------------	----------

significant effect on discharge stability.

Sources	DF	SS	MS	F-table	F-C
Distance (m)	5	0.0996	0.0199	7780.5**	<0.0001
Time (min)	5	0.2275	0.0455	1782**	<0.0001
Distance*Time	25	0.0421	0.0016	66**	<0.0001
Rep	2	0.0001	0.0006	2.87	0.9609

Table (2): ANOVA table of Automatic surge discharge stability

** High significantly effect at 0.01

The results at Table (3) was showed the lowest discharge $(0.421.sec^{-1})$ at distance of 4.1 m, whereas the highest value (0.51 $1.sec^{-1}$) with distance of 2.55 m which was 21.4% more than the lowest value. All the distance of research obtained close values distance of 2.55m. excepted the This result may be due to industrial manufacturing of this water orifice which purchase from local market. Moreover, the different of discharge between closely and far orifice was less than 10%, which about 9.5%, this result and

efficiency of surge reflected the irrigation system. Furthermore, the effective of time water on discharge with presence of automatic surge showed the highest discharge $(0.50 \ \text{l.sec}^{-1})$ are given after 10 min, while the (0.36) $1.sec^{-1}$) lowest discharge recorded after 50 min, the different in percentage of discharge between 10 to 60 min was about 38.8%. The interaction between distance and time recorded higher discharge $(0.58 \text{ l.sec}^{-1})$ to the interaction of 10 min and 2.55 m, whereas the irrigation discharge (0.33)lower

1.sec⁻¹) was observed after 50 min surge irrigation. and 4.8 m of distance from the

Distance							
(m)	10	20	30	40	50	60	Distance Average
0.4	0.49 f	0.46 ji	0.47hg	0.47 hg	038 p	0.48 g	0.46 c
1.15	0.47 hi	0.46 jk	0.44 nm	0.44 n	0.36 q	0.44 n	0.43 e
1.9	0.58a	0.56bc	0.55 c	0.54 c	0.36 q	0.44 nm	0.51 a
2.65	0.53 d	0.55 c	0.51 e	0.51 e	0.40 o	0.51 e	0.44 b
3.4	0.49 f	0.46 ji	0.47 hi	0.47 hi	0.35 r	0.47 hg	0.45 d
4.15	0.44 nm	0.45 kl	0.45ml	0.45 ml	0.33 s	0.44 m	0.42 f
Time Average	0.50 a	0.43 b	0.48 c	0.48d	0.36 e	0.46 f	

Table (3): effect of distance and irrigation time on discharge stability

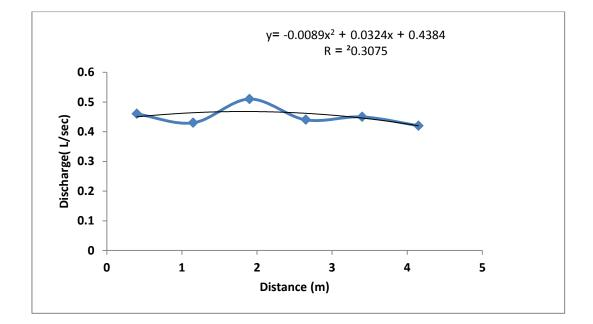
The regression relation of distance with discharge presented in fig.5. The correlation relation showed positive relation with $(R^2=0.307)$ between distance as an independent surge factor and discharge dependent system as factor, also the quadratic equation model can fit and well represent this relation.

The regression relation between time and surge system discharge showed fig.6. The quadratic fit equation model was and represents this relation of time and discharge stability of surge system in a good way. Moreover, the

relation was obviously positive and the correlation factor is $(R^2=0.34)$.

3-2- Effect of study parameter on coefficient of variation (C.V):

The analysis of variance of study parameters on coefficient of variation (C.V) are presented in table (4). The observed analysis of variance was recorded high significant differed at statistical level of < 0.01 for the distance, time and the interaction between distance and time on coefficient of variation at automatic surge irrigation system. This result explained how both of distance from surge system and time affected deeply in coefficient of variation of designed system.





Effect of study parameter on coefficient of variation (C.V):

The analysis of variance of study parameters on coefficient of variation (C.V) was showed table (4). The observed analysis of variance was recorded high significant differed at statistical level of < 0.01 for the distance, time and the interaction between

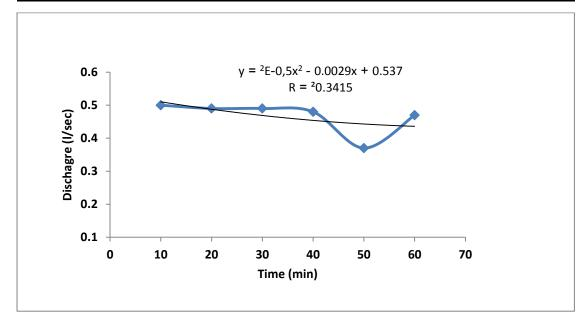
distance and time on coefficient of variation at automatic surge system. irrigation This result explained how both of distance from surge system and time affected deeply in coefficient of variation of designed system.

Table (4) was showed the effects of distance and time of automatic surge on coefficient of variation (C.V). The distance 1.15m of recorded higher C.V which was 2.64, whereas the lowest coefficient was 2.06at distance of 1.9 m, the distance of 0.4, 1.15. 3.4 2.65, and m obtained insignificant different. The standard acceptable of coefficient variation was 10% and the study distances was given lower than this value, these results indicated that our system was durable and can adopt for commercial application. The obtained times highest coefficient of (2.66%) after time of 30 min, and this time have on significant differed from times of

Table (4): ANOVA table of Automatic Surge Coefficient of variation
--

Sources	DF	SS	MS	F-table	F-C
Distance (m)	5	5.7979	1.1596	7.3**	<0.0001
Time (min)	5	4.4365	0.8873	5.53**	0.0002
Distance*Time	25	17.4237	0.6969	4.39**	<0.0001
Rep	2	0.01266	0.0063	0.04	0.9609

** High significantly effect at 0.01



2017 316 – 297 : (3) 9 Kufa Journal For Agricultural Sciences

Figure(6): The regression releation of time with dischrage

10 and 20 min. whereas the lowest coefficient of variation was (2.15%) obtained after 60 min. explained This result that the superior of C.V was recoded after 60 min of time and the at all times the coefficient was less than 3% which is high acceptable C.V for farmer application and utilizing of surge automatic system. The binary interaction between distance time and given lowest was coefficient (1.51%)in the interaction of 1.15 m and 50 min of time, whereas the highest coefficient was (3.63%) at distance of 3.4 m and time of 20 min. The

interaction results were showed that the C.V of all experimental treatments were within acceptable average of any product.

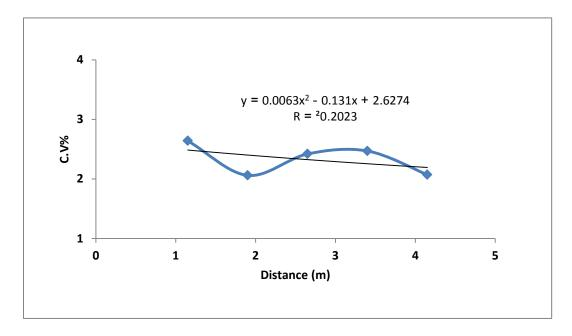
The relation between time in mintues and C.V can be seen in Fig.8. The relation showed high positive correlation with factor of $(R^2=0.675).$ correlation of this factor can be considered reflect corelation high bewteen independent and dependeut factors. Although, the quradctic equition are fit with this relation.

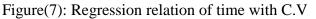
Table (5):	effect	of	distance	and	irrigation	time	on	coefficient	of
variation									

Distance							
(m)	10	20	30	40	50	60	Distance Average
0.4	2.43 defhij	2.32 fhij	3.30 abc	2.24efgh ij	2.93bcde	2.36 eghji	2.6 0a
1.15	3.16 bcd	2.24 efghij	3.96 a	2.73 def	1.54 j	2.23efghji	2.64 a
1.90	2.06 bcd	2.36 efghi	2.05efgh ji	1.71 ji	2.14efgh ij	2.07 fghij	2.06 b
2.65	2.53 dfgh	2.83 cdef	2.15efgh ji	2.44efgj hi	2.31efgh j	2.25 efgjhi	2.42 a
3.4	2.63 cdefg	3.63 ab	2.45defj hi	1.75 hij	2.26efgh j	2.10 fghji	2.47 a
4.15	2.36 efghi	1.77 h ji	2.07fghji	2.15efgh ji	2.13efgh ji	1.88hij	2.07 b
Time Average	2.53 a	2.66 a	2.66 a	2.18 b	2.22 b	2.15 b	

The regressin relation of distance in meter with coefficient of varition (C.V%) can be showed in fig.7. The relation was postive bewteen distance as an independent and C.V as dependent with corleation factor of (R²=0.202), also the level of quradtic regression equation is repsented this realtion verywell.

2017 316 – 297 : (3) 9 Kufa Journal For Agricultural Sciences





Field test for advance time

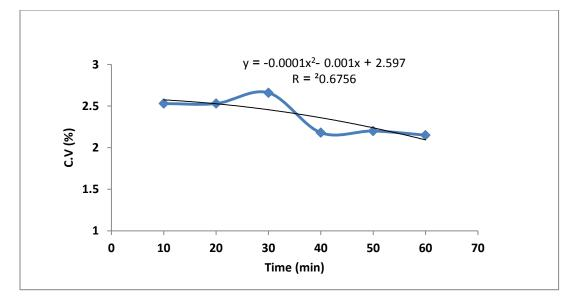
Fig. 9 and 10 showed the advance time flow in furrow irrigation in both continuous surge and respectively. The advance time for surge irrigation faster than was continuous irrigation with using furrow dimension and the same flow rate. here each furrow received the same volume of water. In the same study done by Fard et. al.(1) showed that with the same furrow inflow rate and volume of irrigation water the advance of water in surge flow irrigation was faster compared as to the

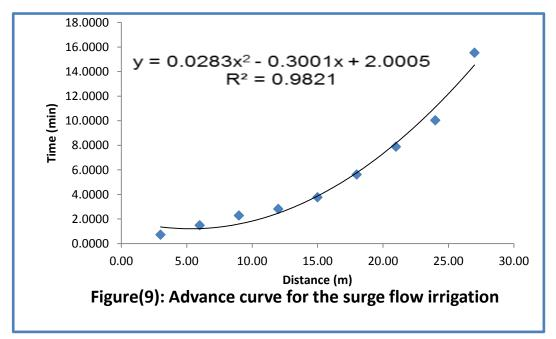
continuous flow. It is to notice commendable that the surge irrigation has a great effect on water distribution compared to the continuous irrigation. This may be due to the fact that surge flow irrigation reduced the infiltration rate and increased the advance rate (10). The study done by Horst et. al.(2) ,Ismail et. al.(7) , Latif et. al.(11) and Zaghloul et. al.(19) that the advance distance is completed with less time in surge flow compared to the continuous flow irrigation. Finally, the using of surge irrigation can get amazing

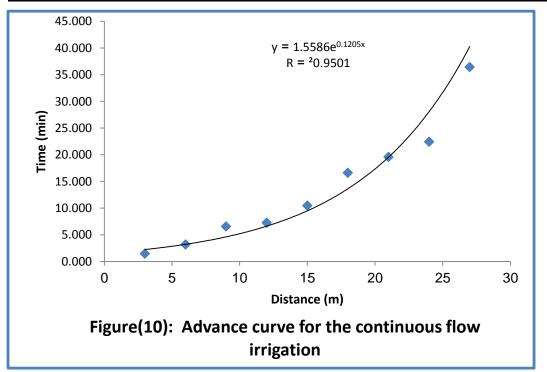
results and land can irrigate easier to apply with using Automatic

surge irrigation apparatus.









2017 316 – 297 : (3) 9 Kufa Journal For Agricultural Sciences

Conclusion

It is concluded that the system able to irrigate a vast area in a very short time with using surge irrigation technique that lead to reduce water loss compare to the traditional method. The results appear that the system is durable to operate for the long period with high efficiency, the system was manufacturing to be portable and simple using for farmer and the needed available parts are and inexpensive in the same time, the system able irrigate can to а number of furrows depending on

The the available discharge. results showed the were that stability of irrigation system after one hour high stability and Also, the coefficient of uniform. variation (CV) given low and acceptable value and can be adopted as industrial product

References

 Fard, B. M. ;Y. Osroosh. and Eslamian, S.2006. Development and Evaluation of an Automatic Surge Flow Irrigation System. Irrigation Department, College of Agriculture, Isfahan

University of Technology, Isfahan, Iran. J. Agri. Soc. Sci., 2(3). 3, 2006

- 2- Horst. M.G. Sh. Sh. : ;JM. Goncalvesand Shamutalov. LL. 2007. Pereira assessing impact of surge flow irrigation on water saving and productivity of cotton. Agriculture water management 87: 115-127.
- 3- Horst, M.G. ; Sh. Sh.Shamutalov.
 ;JM.Goncalves and Pereira LL.2006. Surge-flow irrigation for water saving. Chapter book.
- 4- Horst, M.G. ; Sh. Sh. Shamutalov. :JM. Goncalves Pereira LL.2005. and Assessment of furrow irrigation improvements and water saving in cotton irrigation. http://www.fao.org /wairdocs /ILRI/x5493E/

x5493e0a.HTML. Accessed on 22 May, 2011.

5- Humpherys, A.S. (1989). Surge irrigation: II An overview. *ICID* Bulletin 38(2): 35–48.

- 6- Islam, M. J. G.; S. S.Mowla; M.
 Z. Parul; M. Alam. and Islam, M.S.2004. Management of cracking puddle and it is Impact on Infiltration. Journal of biological Sciences 4(1): 21-26.
- 7- Ismail, S.M. 2003. Surge flow irrigation: field experiments under short field conditions in Egypt. Workshop on improved irrigation technologies and methods: R&D and testing. In 54th the Proceedings of Executive Council of ICID and 20th European Regional Conference, Montpellier, France, 14–19 September.
- 8- Khalid, A.M. 2002. The behavior of compacted soils from northern shrinkable Iraq under cyclic loading and unloading. A thesis submitted to Bolton Institute as partial fulfillment of the requirements for the Degree of Doctor of Philosophy in Civil Engineering.
- 9- Khursheed, S. H. 2003.Characterization of cracked soils and strategies for their

- in Sulaimani management governorate. Ph.D College of Agriculture, University of Sulaimani (Soil Physics). College of Agriculture, Iraqi Kurdistan region.
- 10- Kifle, M.;K. Tilahun and Yazew E. .2008. Evaluation of surge flow for onion production in semiarid region of Ethiopia, Journal of Irrig. Sci. 26:325– 333.
- 11- Latif, M. and M. Ittfaq. 1998. Performance of surge and continuous furrow irrigation. of Journal Rural and Environmental Engineering, Japanese of Kostiakov model to determine the soil infiltration for surface irrigation methods under local conditions. Int. J. Agric. Biol., 5: 40–2
- 12- Osman S.; M., Muhammad, A.
 S. Imran and Saqib, A. 2003. Adoption of Kostiakov model to determine the soil infiltration for surface irrigation methods under local conditions. nt. J. Agric. Biol., 5: 40–2I

- 13- Shock, C.C.; E. P. Eldredge and Saunders, L. 1997. Improved Nitrogen and Irrigation Efficiency for Wheat Production. Malheur Station: Experimental Oregon State University, Ontario. Society Oregon, USA. of Irrigation, Drainage and Reclamation 34: Engineering 35-42.
- 14- Stringham, G. E. and J.Keller
 .1979. Surge flow for automatic irrigation. ASCE, Irrigation and Drainage Division. Special Conference, Albuquerque, New Mexico; 132–142.
- 15- Varley, I.; Ζ Popova, and Gospodinov, I. 1998. Furrow surge irrigation a as water saving technique. In: Pereira, L.S., Gowing, J.W. (Eds.) Water and the **Environment**: Innovation Issues in Irrigation Drainage (Selected Papers and of Inter-Regional 1st Conf. Environment-Water. Lisbon). E& FN Spon, England, pp. 131-139.
- 16- Walker, W.R. and

G.V.Skogerboe.1987. Surface Irrigation: Theory and Practice. Prentice-Hall: Englewood Cliffs.

- 17- Walker W.R. 2003. SIRMOD III—Surface Irrigation Simulation, Evaluation, and Guide Technical and Design. Documentation. Biological and Irrigation Engineering. Utah State University: Logan, Utah, USA.
- 18- Abdullah, Z.A. 2011.Evaluation of some management practices to improve irrigation performance in a vertisols in Sumail region. Duhok as partial thesis M.Sc Soil and water Science, college of Agriculture, Iraqi Kurdistan Region.
- 19- Zaghloul, M. A. A. 1988.Intermittent irrigation in wheat.M. Sc. Thesis, Agric. Eng. Dep.,Fac. of Agric., Ain Shams Univ., Egypt.

2017 316 – 297 (3) 9 Kufa Journal For Agricultural Sciences تصميم جهاز محلى لغرض توزيع المياه بشكل تلقائى باستخدام تقنية الري المتقطع على طريقة الري بالمروز مظفر كريم عبدالله¹ ، زيرفان عارف عبدالله²

Mudhafar.kareem@uod.ac

Zeravan.ariff@uod.ac

المستخلص:-

اضافة الماء بطريقة الري المتقطع في المروز لها تاثير ايجابى لمعالجة ترب الفيرتيسول، حيث تستهلك هذه الترب كميات كبيرة من الماء خلال موسم الصيف ولعدم توفر الية لتقليل فقد الماء من التربة لذلك مما دفعنا لتصميم جهاز محلي الصنع متنقل يمكن ان يوزع الماء بشكل سهل جدا يعمل بالطاقة الشمسية. تم نصب هذا الجهاز في الحقل ولعدة اشهر ولذلك للاختبار كفائتة، حيث وجد بان الجهاز له قابلية وبكفاءة عالية وبعد تحليل البيانات وجد بأن معامل اختلاف اقل من 10%، واظهرت النتائج حيث ان الجهاز يمكن ان يولد كمية كافية من الطاقة للسيطرة على غلق وفتح الماء وتنظيم الوقت. اضافة الى أن الجهاز اقتصادي في اضافة الماء ومتنقل حيث يمكن ان يوزع الماء بشكل سهل جدا يعمل كلمات مغتاجية :-الرى المتقطع، تلقائي، طاقة شمسية، فيرتسول