# Effect of magnetized water on the germination of Cotton seeds (*Gossypium hirsutum* L.) under different conditions of saline stress

Saba Ali Alzubaidi

Department of Soil and Water resources - College of Agriculture - University of Sumer – Republic of Iraq sabaalzubaidi0@gmail.com

#### Abstract

A laboratory experiment was designed with two factors by using completely randomized design (CRD) with three replicates to determine the effect of saline stress and magnetized water on the germination of cotton seeds. The first factor included salt concentrations of  $(0, 3, 6, 9 \text{ ds.m}^{-1})$ , and the second factor included magnetized water with intensity of 1000 gauss and distilled water (control treatment). The seeds were planted on blotting paper and experimental units were placed inside germinator at temperature in the range of 20-30°C for 12 days[9]. The results showed that the use of magnetized water caused a significant increase in the studied traits (germination percentage, germination speed, radicle length, plumule length, and the weight of seedlings)as compared to non-magnetized water. In addition, saline irrigation water has significantly reduced all studied traits as compared to the use of distilled water (0 ds.m<sup>-1</sup>). There was also a significant interaction between concentrations of salinity and magnetized water, in which magnetism has improved the properties of studied trails under saline conditions as compared to non-magnetized water.

Keywords: Magnetized water; Germination; Cotton seeds; Saline stress.

Receiving date:21/12/2017

Acceptance date: 31/5/2018

## Kufa Journal For Agricultural Sciences201874 - 86: 10 (4)Introductiongerminationtime,lengthof

quantity and quality The of irrigation water of the important factors determine that the production of irrigated crops, including cotton. As a result of the availability of good-quality water in the past, the quality of irrigation has not been emphasized. water But, the large expansion of high demand on freshwater, its scarcity and insufficiently, for expansion agricultural production, so most countries in the world have used primary Saline water as а or secondary source of irrigation on the grounds that some crops bear salinity levels in irrigation water, but salinity problem has emerged reduction through the of percentage germination and properties of germination, Ahmad et. al. (1)found after the application of the experience of cultivating the cotton plant at Flowerpot in green house. the  $(8ds.m^{-1})$ saline water irrigation decrease caused a significant in germination rate, average

germination time. length of plumule and length of the radicle, (27%, which gave averages of 5.3days, 1.3cm, 2.1cm) respectively, compared with using distilled water, which showed an average of (91% 2.6days, 4.4cm, 5.1cm) respectively. Nazir et. al. (12) indicated after applying an experiment cotton on seeds. increase the salinity of the irrigation water caused a significant decrease in rate of germination, length plumule, length of the radicle and dry weight of the plumule, where the levels (4, 8 ds.m<sup>-1</sup>) gave averages of germination percentage of (46.66%, 2%) respectively, length of the plumule 2.2 and 1.9 cm respectively, length of the root 3.4 2.3cm and dry weight and of 0.19 plumule and 0.13g, respectively. It is clear that salinity is one of the most important problems that caused the reduction of agricultural production so many researchers adopted the method of coexistence with salinity through

the use of methods of modern irrigation, including the method of irrigation by using magnetized processor, been water who has water obtained after passing through the magnetic field а of particular. The techniques magnetic water studied by many researchers. Barefoot and Reich(5) found, that magnetized water facilitates and accelerates absorption it by seeds during germination compared to normal Hatium water. and Alatei(8) confirmed, the magnetically treated water acquires a latent energy that regulates random water loads on a regular basis, giving it a high ability to enter and absorb it by the seed coats when the germination process begins(11), After applying a laboratory experiment on cotton plant, the use of magnetized water 2000, 3000 gauss) levels (1000, caused a significant increase in germination rate and length of giving root. where averages (41.00%, 1.821 (49.125%. cm) 2.125 cm) and (58.00%, 2.625 cm)

respectively, as compared to nonmagnetized water, and also found that magnetized water caused а significant reduction at the speed of germination, where it gave an (5.337, of averages 4.937 and 4.462 seedling/days) respectively, as compared with non-magnetized water, which gave an average of 7.725 seedling/ days.

This study was conducted to determine the salinity levels in which cotton seeds can grow, as well as role of magnetized water in improving the bearing of cotton seeds to different levels of salt water

#### . Materials and Methods

laboratory experiment Α was carried out in the laboratories of the college of Agriculture / Sumer University to study the role of magnetized water in stimulating properties of Abland the cotton seed germination under salt stress conditions. A factorial experiment with CRD design was used with four replicates. The first factor

consisted of two types of water: magnetized water passing through the Bi-Polar system magnetization with (1in) system diameter, magnetic flood density (1000)gauss) which symbolized by Wm, the second factor was nonmagnetized water (W0), The second factor consisted of salt stress levels  $(0, 3, 6, \text{ and } 9 \text{ ds.m}^{-1})$ , which symbolized by (S0, S1, S2, S3), respectively. The main solution was prepared from sodium salt with chloride one gram concentration and then the required concentrations were obtained according to the study factors and according to the mitigation law:

#### $C_1V_1 = C_2V_2$

where  $C_1$  is the concentration of the original solution (storage),  $V_1$ 

the volume of the original is solution,  $C_2$ is the required concentration and  $V_2$ is the volume. required and multiplication by (×106), Thus for all the required concentrations. The seeds were germinated in Petri dishes and papers filter at a rate of 15 seed per dish. The seeds were placed in an incubator at 30°C, and the studied traits were then calculated after the end of the standard test period(9).

Standard germination 1. test: Natural seedlings were calculated after the only end of the (the examination period twelfth day of cultivation)(9). and then the converted results into percentages according to the following formula:

Percentage of germination = 
$$\frac{(germinate seeds number)}{(total seeds number)} \times 100$$
 .....(1)

2. The average time of germination, estimated from the germination: the time required for proposed equation by (10).

The average time of germination  $=\frac{(g1t1+g2t2...gntn)}{(seedling total seed)} \times 100$  .....(2)

Where: g = number of seeds grown that day

T = number of days from the date of cultivation

3. Length of plumule and radicle (cm): 10 natural seedlings were taken after the end of the duration of examination the standard (12) days, and then the root separated from the contact point with the seed, and separated the plumule from the contact point with the central embryonic peduncle, severally, and were measured by the ruler(4).

4. Dry weight of plumule (mg):the plumule was separated from the central embryonic of peduncle area for five natural seedlings, and then placed on paper bags perforated in an electric oven at 70°C (2), until the stability of weight. then the dry weight of plumule was calculated by dividing the total root weight of the plumule on their number.

Statistical analysis

The statistical analysis of the data was done for all studied traits. The statistical program was used and the averages was measured by a significant difference (LSD) at the probability level of 0.05(3).

#### **Results and Discussion**

Effect of water salinity on some characteristics

results Table The of (1)showed that the water quality had a significant effect on the studied The germination traits. water magnetization caused a significant increase in germination rate and speed of germination, giving the average of (56.62% and 3.386 seedlings.day<sup>-1</sup>) respectively, compared to non-magnetized the water which the average was ( 46.96% and 2,317 seedlings.Day <sup>1</sup>). This significant increase can be attributed to the fact that water

#### Kufa Journal For Agricultural Sciences 2018

magnetization facilitated the arrival of water to the fetal cells and thus stimulated the enzymes of germination of amylase and the invertase to convert the starch in the seed into carbohydrate, and encourages it to germinate [6]. It was also found that magnetized water caused a significant increase in length of the radicle and the length of the plumule and the dry weight of the rosette if it gave averages (1.9358 cm, 2.909 cm and 0.1635 g) respectively compared to non-magnetized water which gave averages of (1.5373 cm, 2.566 cm, 0.14000 g) respectively, and can be attributed to the current biological the plant processes in as facilitating the movement of water inside the cells due to the hydrolysis of magnetized water and by improving the permeability of cellular membranes and increasing ion exchange due to the intracellular change in the and extracellular effort(13).

The results of (Fig 1) showed that the increase of water salinity level resulted in a significant decrease in the studied germination traits. The treatment of 9 dec. $m^{-1}$  gave the lowest average germination percentage and germination speed, giving the average of 40.89% and 1,680 seedlings. $day^{-1}$ of respectively, compared to the control treatment, which gave a average of 65.8% and 4,339 seeds  $perday^{-1}$ , this the reduction in percentage and duration of germination with increased salinity concentration increased could be attributed to concentration of sodium ions and chlorine in seeds and their negative effect on the enzymatic activity of amylase and invetase which are responsible for the transformation of starch into carbohydrates as well as inhibition of the role of water within the seeds by reducing its absorption to complete the process This of germination(6). was confirmed by Faraj et.al. (7).

74 – 86

:10(4)

# Table 1: Effect of water quality and salinity on some traits of cottonseed germination

Water	Salinit	Percentag	Speed of	Length	Length	Dry
quality	У	e of	germinatio	of	of	weight
	ds.m <sup>-1</sup>	germinatio	n	Plumul	Radicle	Of
		n	Seedlings)	e (cm)	(cm)	Plumule
						(cm)
W0	0	58.31	3.708	3.028	2.1033	0.1816
	3	51.58	2.510	2.803	1.7200	0.1560
	6	41.56	1.813	2.413	1.2467	0.1222
	9	36.41	1.237	2.021	1.0793	0.1001
W1	0	73.28	4.970	3.692	2.9167	0.2259
	3	56.92	3.663	3.010	2.0667	0.1753
	6	50.88	2.787	2.703	1.6467	0.1397
	9	45.38	2.123	2.230	1.1133	0.1130
LSD		1.758	0,0963	0,0971	0,0627	0,01055
					5	
W0		46.96	2,317	2,566	1,5373	0,1400
W1		56.62	3,386	2,909	1,9358	0,1635
LSD <sub>0.05</sub>		0.879	0,0482	0,0485	0,0313	0,00528
					8	
0		65.80	4,339	3,360	2,5100	0,2038
3		54.25	3,087	2,907	1,8933	0,1656
6		46.22	2,300	2,558	1,4467	0,1310
9		40.89	1,680	2,125	1,0963	0,1066
LSD <sub>0.05</sub>		1.243	0,0681	0,0687	0,0443	0,00746
					7	

Effect of salinity on some germination characteristics

that the salinity levels, especially high ones, increase the of the osmosis pressure, which reduces absorption of seeds to the the water, although available, while moderate levels are suitable culture to stimulate seeds to This germinate, reduction by increasing the water salinity is due to the osmosis pressure and then the water pressure, causing а decrease in water readiness and this is effect of know the as osmosis.

It was also found that the treatment of 9-ds. $m^{-1}$  caused a significant for the length of decrease the radicle and the length of the plumule and the dry weight of the plumule which gave a mean (1.0963 cm, 2.125 cm, 0.1066 g) respectively as compared to the comparison treatment which gave an average of (2.5100 cm, 3.360 0.2038 g) respectively, cm. and this decrease probably due to the effect of sodium chloride on the growth of plants and the activity of some physiological processes and

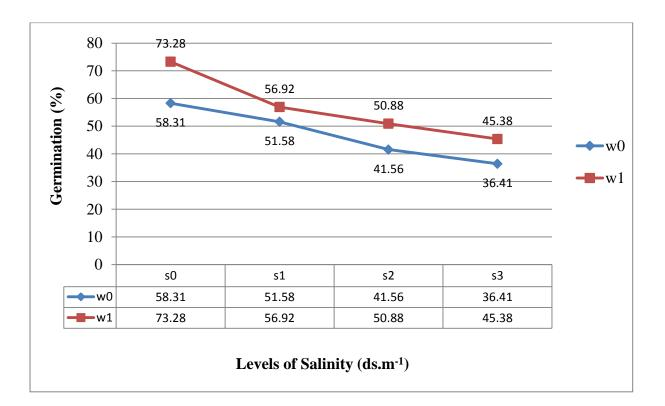
the effect of salinity on division of the thread, causing the decline of cells division and elongation the required for time division(14). Salinity reduces the number of cells and their size as a result of inhibition of the division and cellular expansion(13).

Effect of interaction between the magnetized water and salinity on some of germination characteristics

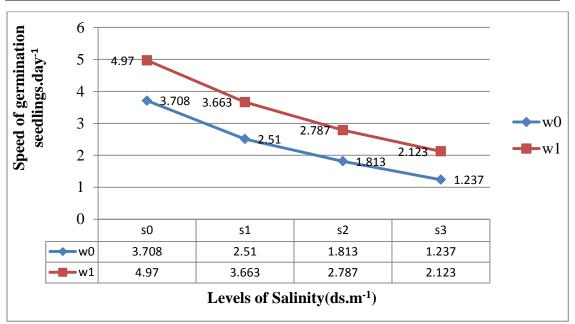
There significant was а interaction between the water magnetization salinity levels and 4 (Fig 1, 2. 3. and 5) on germination percentage (%), germination speed (seedlings. $day^{-1}$ ), length of plumule (cm) ,length of radicle (cm) and dry weight of plumule (gm.), where was the values of interaction (1.758, 0.0963, 0.0971, 0.06275 and 0.01055) respectively. The results showed that the magnetized water improved the performance of the seed under salinity levels. This is due to the

fact that magnetization works to breaks salt crystals and make them less influence, destroy the hydraulic bonds of water and reduce the surface tension(6), which facilitates the absorption of water. increases germination rate as well as the number of seeds germinated during the time duration ,the low viscosity of water causes increasing of water

permeability of the walls of cells leads to rapid division of cells, it is directly reflected along the plumule and the radical and It was found that irrigating the plants with magnetized water reduces the absorption of chlorine and sodium because the magnetic field works to break the salt, separate the salt crystals from absorption, wash the soil from the boron.



### Fig 1: the effect of interaction between magnetized water and salinity on germination percentage %



Kufa Journal For Agricultural Sciences 2018 74 - 86 : 10 (4)

Fig 2: The effect of interaction between water magnetization and salinity at the speed of germination (seed / day).

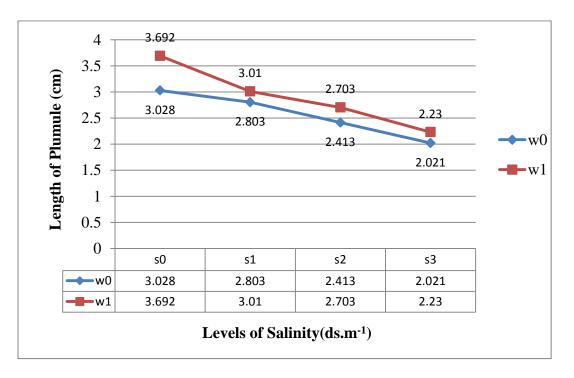
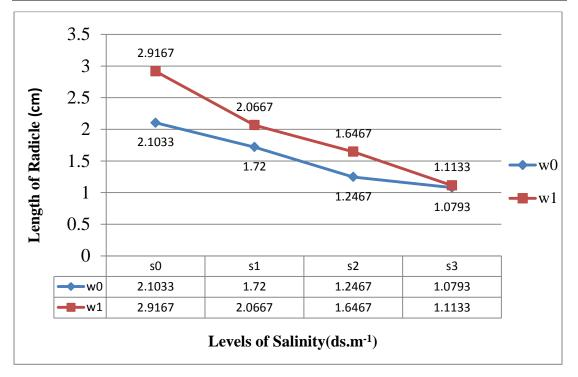


Fig 3: The effect of interaction between water magnetization and salinity on the length of the plumule (cm)



Kufa Journal For Agricultural Sciences 2018 74 - 86 : 10 (4)

Fig 4: The effect of interaction between water magnetization and salinity on the length of the radicle(cm)

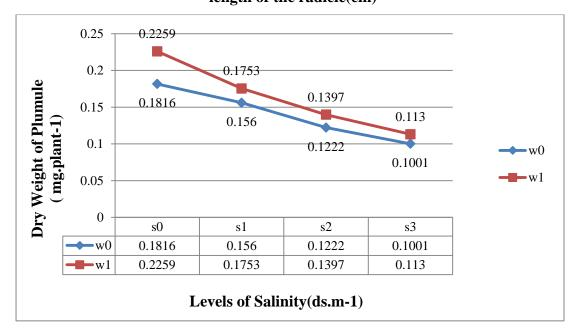


Fig 5: The effect of interaction between magnetized water and salinity on the dry weight of the plumule (mg)

## Kufa Journal For Agricultural Sciences201874 - 86: 10 (4)ReferencesScientificSecretofHealthand

1- Ahmed, D.; F. Rahbarizadeh and Khoddami V., V. 2012. Highexpression of monoclonal nanobodies and preparation of HRP conjugated second antibody against them. Hybridoma, 27(4):269-276.

2- Al - Sahaf, F. H. 1989. AppliedPlant Nutrition. University ofBaghdad. Ministry of HigherEducation and Scientific Research.Iraq.

3- Al-Rawi, K. M., and M. K. Abdul Aziz.2000.Design and Analysis of Agricultural Experiments Second Phase, University of Mosul. Ministry of Higher Education and Scientific Research. Iraq.

4- Aosa .2000.Tetrazolium Testing Handbook .contrib. 29 .Handbookon Seed Testing . Lincolin ,NE, Aosa. USA. pp302.

5- Barefoot, R. R. and C. S. Reich .1992.The Calcium Factor the

Scientific Secret of Health and Youth South Eastern ,PA: Triad marketing  $5^{th}$  edition.

Dhingra, H.R. 6and T.M. Effect Varghese.1985. of `salt stress on viability, germination and endogenous levels of some metabolites and ions in (Zea mavs L.) pollen. Ann . Bot.,55:415-420.

7- Faraj, S. H.; M. A. Iqbal; H. F. Ali and Dia A.A. 2002. Effect of irrigation with saline water on the growth and productivity of some genetic structures of cotton crop under saline soil conditions. Iraqi Agricultural Journal, 7(7): 53-41.

8-Hatium. M. and Α. A. Alatei.2004 .Magnetic therapy BSc. Project Department of physics. Collage of Science and Technological. University of Sudan, Sudan,

9- International Seed Testing Association

(ISTA).1999.International rules for

seed testing. Seed Science and Technology,21:1-288.

Ca<sup>+2</sup> in saturating plasma. Plant Physiol., 93:7 -11.

10- Kotowski, N. A.; A. D. Dashitsyrenova; I. V. Perminova and Lebedeva G.F. 1996. Auxinlike activity of different fractions of coal humic acids, Bulgarian J. Ecolog. Sci., 2(3-4), 55-56.

11- Nawar, W.
W.1995.Lipids.ino.r.Fennema(ED)
,Food Chemistry. New York.
Marcel Dekker, Inc. USA. pp225 – 314.

12- Nazir, B. H; M. Athar and R.J.2014. Salt Tolerance in FodderBeer and Sea beet ; analysis ofbiochemical relations. Bulg. J.Plant Physic., 30 (1-2):78-88.

13- Nieman, R.H .1965. Expansion of bean leaves and its suppression by salinity. Plant Physiol.,40: 156 – 161.

14- Zidan , I.; B. Jacoby; I .Ravina and Neumann , P.M . 1990. Sodium does not compete with